#### DYSLEXIA STUDY

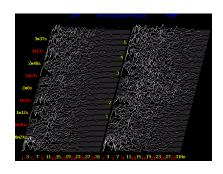
**Double blind – 20 subjects** 

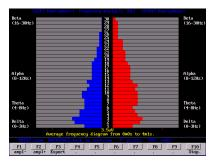
# To see the EEGs in more detail click the ZOOM IN key above.

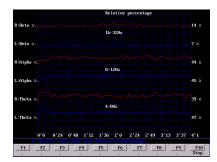
### **APPENDIX A – EEG MEASUREMENTS**

# **ALPHALEARNING PARTICIPANT N 1**


#### FIRST EEG - AT THE BEGINNING OF THE PROGRAM

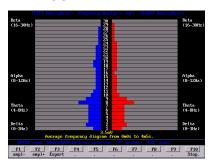


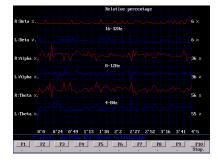




#### SECOND EEG - AT THE END OF THE PROGRAM

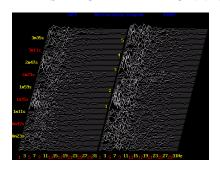


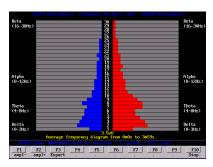


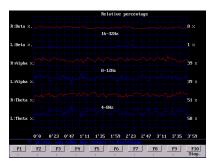


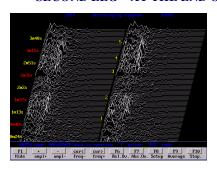
# **ALPHALEARNING PARTICIPANT N 2**

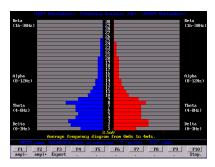
#### FIRST EEG - AT THE BEGINNING OF THE PROGRAM

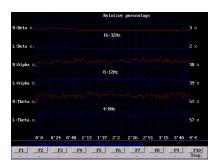






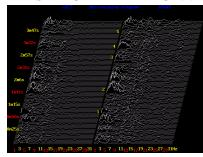


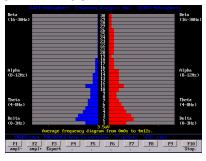


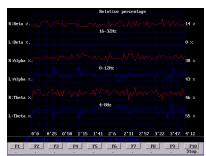


#### **ALPHALEARNING PARTICIPANT N 3**

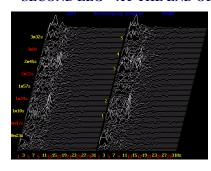
#### FIRST EEG - AT THE BEGINNING OF THE PROGRAM

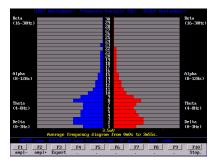


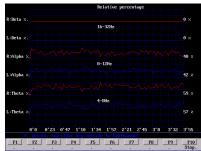




## SECOND EEG - AT THE END OF THE PROGRAM




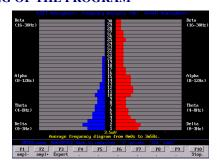


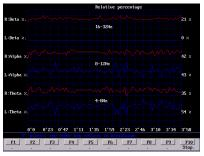


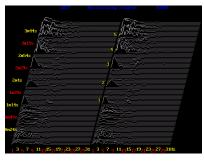
# **ALPHALEARNING PARTICIPANT N 4**

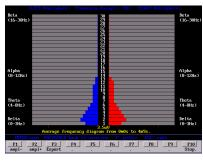
### FIRST EEG - AT THE BEGINNING OF THE PROGRAM

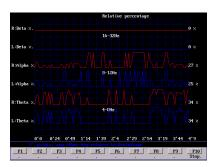






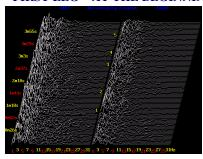


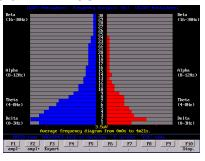


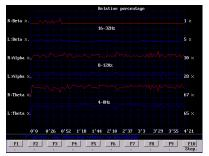


#### **ALPHALEARNING PARTICIPANT N 5**

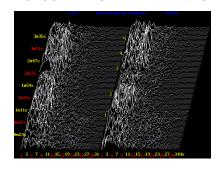
#### FIRST EEG - AT THE BEGINNING OF THE PROGRAM

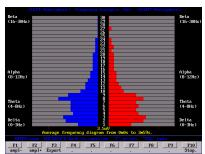


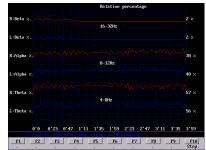




#### SECOND EEG - AT THE END OF THE PROGRAM

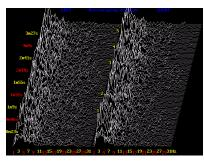


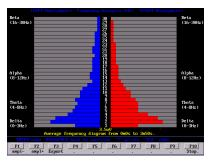


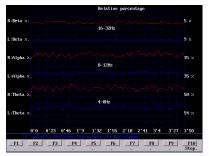


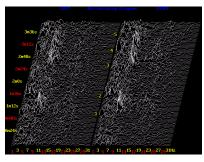
#### ALPHALEARNING PARTICIPANT N 6

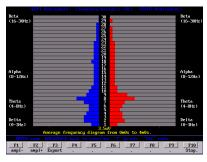
#### FIRST EEG - AT THE BEGINNING OF THE PROGRAM

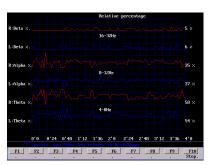






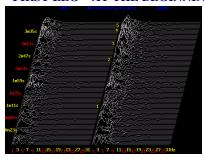


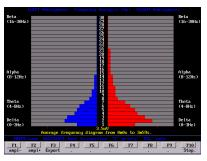


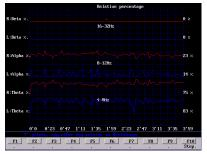


### **ALPHALEARNING PARTICIPANT N 7**

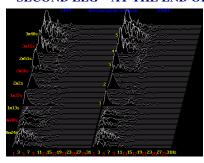
#### FIRST EEG - AT THE BEGINNING OF THE PROGRAM

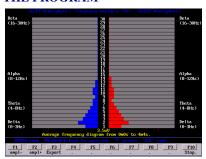


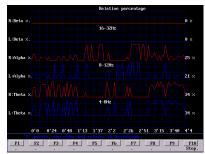




#### SECOND EEG - AT THE END OF THE PROGRAM

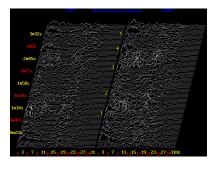


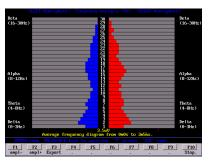


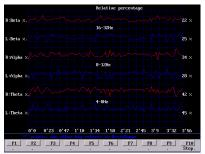


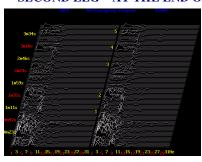
#### **ALPHALEARNING PARTICIPANT N 8**

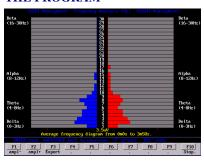
#### FIRST EEG - AT THE BEGINNING OF THE PROGRAM

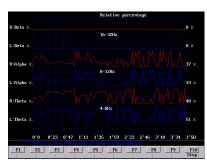






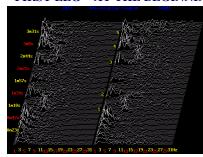


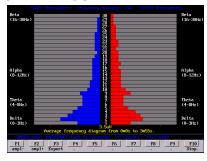


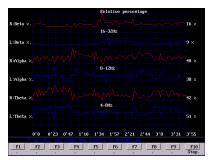


#### **ALPHALEARNING PARTICIPANT N 9**

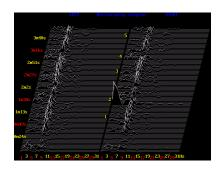
#### FIRST EEG - AT THE BEGINNING OF THE PROGRAM

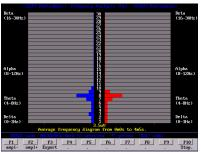


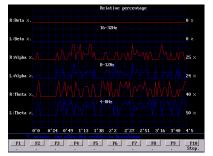




#### SECOND EEG - AT THE END OF THE PROGRAM

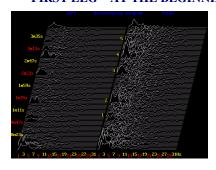


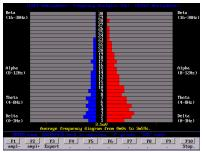


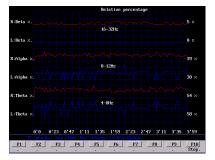


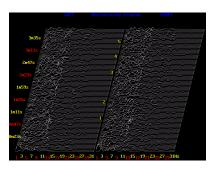
### **ALPHALEARNING PARTICIPANT N 10**

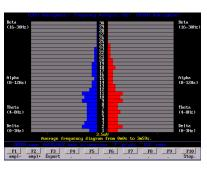
### FIRST EEG - AT THE BEGINNING OF THE PROGRAM

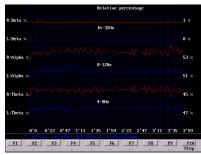






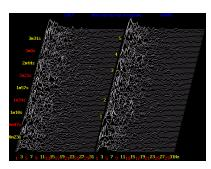


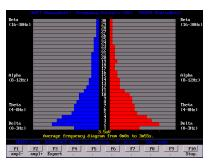


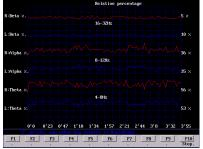


#### PLACEBO GROUP PARTICIPANT N 1

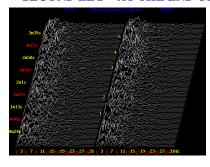
#### FIRST EEG - AT THE BEGINNING OF THE PROGRAM

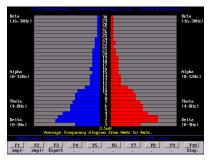


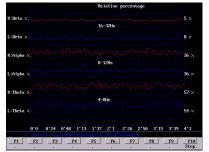




#### SECOND EEG - AT THE END OF THE PROGRAM




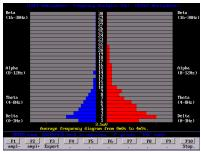


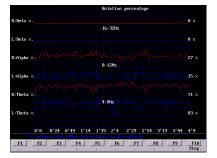


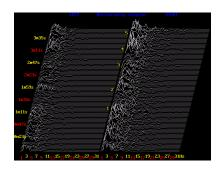
### PLACEBO GROUP PARTICIPANT N 2

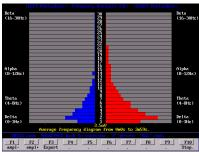
### FIRST EEG - AT THE BEGINNING OF THE PROGRAM

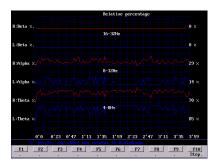






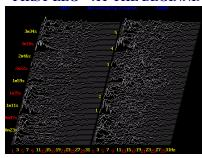


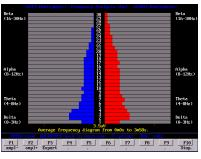


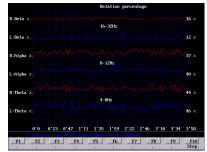


#### PLACEBO GROUP PARTICIPANT N 3


#### FIRST EEG - AT THE BEGINNING OF THE PROGRAM

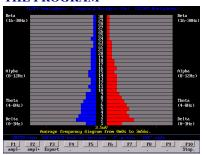


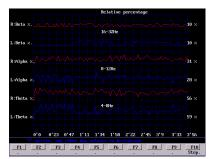




#### SECOND EEG - AT THE END OF THE PROGRAM




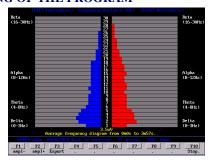


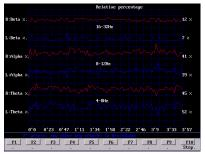



### PLACEBO GROUP PARTICIPANT N 4

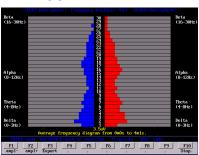
### FIRST EEG - AT THE BEGINNING OF THE PROGRAM

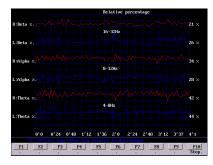






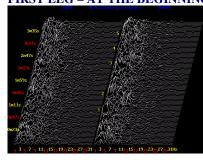


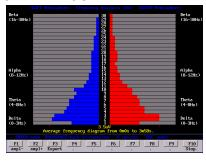


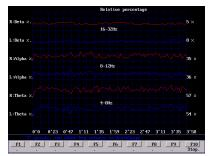


## PLACEBO GROUP PARTICIPANT N 5


## FIRST EEG - AT THE BEGINNING OF THE PROGRAM

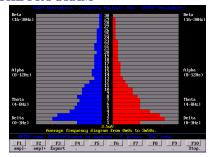


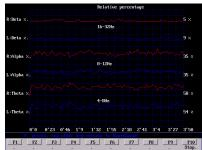




#### SECOND EEG - AT THE END OF THE PROGRAM

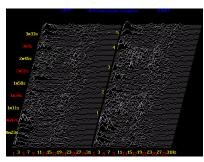


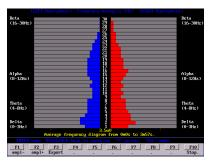


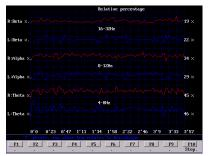


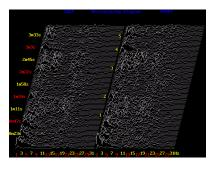
#### PLACEBO GROUP PARTICIPANT N 6

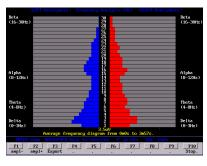
#### FIRST EEG - AT THE BEGINNING OF THE PROGRAM

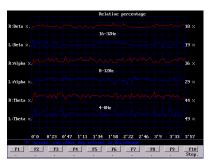









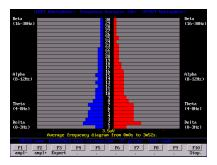


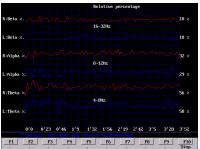


## PLACEBO GROUP PARTICIPANT N 7

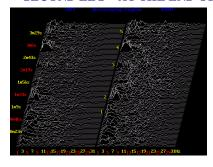
#### FIRST EEG - AT THE BEGINNING OF THE PROGRAM

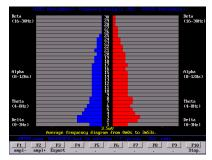


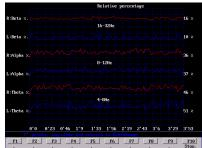




#### SECOND EEG - AT THE END OF THE PROGRAM

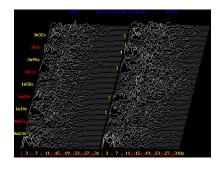


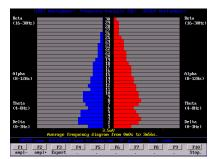


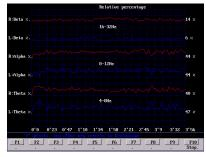


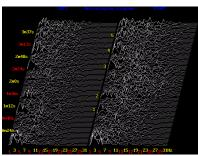
#### PLACEBO GROUP PARTICIPANT N 8

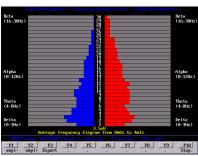
#### FIRST EEG - AT THE BEGINNING OF THE PROGRAM

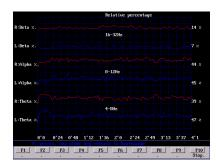






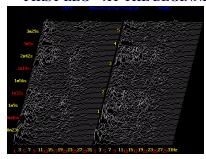


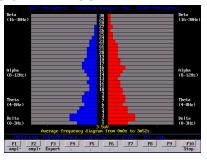


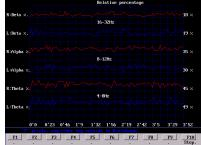


#### PLACEBO GROUP PARTICIPANT N 9


#### FIRST EEG - AT THE BEGINNING OF THE PROGRAM

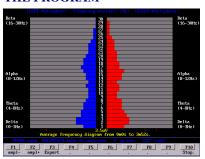


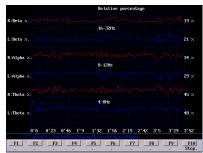




#### SECOND EEG - AT THE END OF THE PROGRAM







### PLACEBO GROUP PARTICIPANT N 10

# FIRST EEG - AT THE BEGINNING OF THE PROGRAM

